

Journal of Agriculture and Ecology Research International 6(4): 1-17, 2016; Article no.JAERI.22640 ISSN: 2394-1073



SCIENCEDOMAIN international www.sciencedomain.org

# Ecological Study on Zygophyllum coccineum L. in Coastal and Inland Desert of Egypt

Y. A. El-Amier<sup>1\*</sup>, H. M. El-Shora<sup>1</sup> and M. Hesham<sup>1</sup>

<sup>1</sup>Department of Botany, Faculty of Science, Mansoura University, 35516, Egypt.

Authors' contributions

This work was carried out in collaboration between all authors. All authors read and approved the final manuscript.

#### Article Information

DOI: 10.9734/JAERI/2016/22640 <u>Editor(s)</u>: (1) Worku L. Mulat, Civil and Environmental Engineering Department, University of Connecticut, USA and Ethiopian Institute of Resilience & Climate Change Adaptation, USA. (2) Claudius Marondedze, Biological and Environmental Sciences and Engineering, King Abdullah University of Science and Technology, Kingdom of Saudi Arabia. (3) Krzysztof Skowron, Department of Microbiology, Nicolaus Copernicus University in Torun, Collegium Medicum of L. Rydygier in Bydgoszcz, Poland. <u>Reviewers:</u> (1) Rezzoug Waffa, Ibn Khaldoun University, Algeria. (2) Hazem Mohammed Ebraheem Shaheen, Damanhour University, Egypt. (3) Anonymous, Instituto Politecnico Nacional, Mexico City, Mexico Complete Peer review History: <u>http://sciencedomain.org/review-history/13335</u>

Original Research Article

Received 16<sup>th</sup> October 2015 Accepted 15<sup>th</sup> December 2015 Published 17<sup>th</sup> February 2016

# ABSTRACT

*Zygophyllum coccineum* is very common plant in the limestone wadies and plains of the Eastern (Arabian) desert of Egypt and shows wide soil range. The present study provides an analysis of floristic composition and vegetation types of *Z. coccineum* at 60 sites in coastal and inland desert of Egypt, emphasizing the environmental factors that affect species distribution. A total of 79 species of the vascular plants (39 perennials, one biennial and 39 annuals) belonging to 63 genera and related to 24 families. Asteraceae, Chenopodiaceae, Poaceae, Cruciferae and Zygophyllaceae are the largest families. Therophytes and chmaephytes are the most frequent, indicating a typical desert life-form spectrum. Chorological analysis of the study area revealed that 40.51% of the total species are Mediterranean taxa and 30.38% is Monoregional Saharo-Sindian. After application of the TWINSPAN and DCA, four groups (A-D) were identified and they were named after the characteristic species. Each group occupied a distinct type of habitats. *Z. coccineum* is assigned as dominant species in groups A and B or indicator species in groups C and D. Sodium, magnesium, SAR, PAR, EC and pH were the most effective soil factors on the spatial distribution of plants

which showed high significant correlations with the first and second axes of CCA ordination diagram.

Keywords: Zygophyllum coccineum; xerophytes; edaphic factor; multivariate analysis.

#### **1. INTRODUCTION**

*Zygophyllaceae* (Caltrop family) is a family with approximately 25 genera and 240 species adapted to semi desert and Mediterranean climates [1]. Species belonging to this genus represent a group of succulent plants that are drought resistant and/or salt tolerant, living under severe, dry climatic conditions. The abundance of species related to this genus could be attributed to their high tolerance to environmental stresses in addition to their unpalatability. The growth and distribution of *Zygophyllum* species are attributed to their dependence on the chemical nature of the soil of their habitats [2].

*Zygophyllum coccineum* is the most widespread *Zygophyllum* species in Egypt and Saudi Arabia, where it occupies diverse habitats and shows wide soil range. The plant is very common in the limestone wadies and plains of the Eastern (Arabian) desert and tolerant of saline soils. It is a small perennial herb with fleshy leaves and somewhat whitish flowers of saline and sandy habitats near the sea. Its flowering time is starting from October to November [3].

The Egyptian deserts are classified ecologically into: coastal and inland deserts. The coastal deserts are associated with and affected by the Mediterranean, Red Sea and the two Gulfs of Sinai. The inland deserts are those far from the effects of the seas including the oases [4]. The Deltaic Mediterranean coast of Egypt comprises four main habitats: salt marshes, sand formations, reed swamps and fertile noncultivated lands [5].

The desert vegetation in Egypt is the most important and characteristic type of natural plant life. It is mainly formed of xerophytic shrubs and sub-shrubs. The Egyptian desert is one of the most arid parts of the world characterized by arid and/or extreme arid climate. The perennial plant cover forms the permanent framework of the desert vegetation and is the best indicator of the habitat conditions [4].

The different habitats and plant communities in the Deltaic Mediterranean coastal desert were

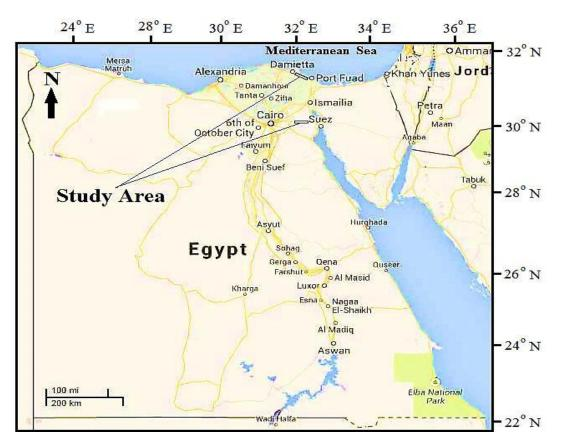
studied by many authors such as Zahran et al. [6], El-Demerdash et al. [7], El-Kady and Sharaf El-Din [8], Shaltout et al. [9], El-Halawany [10], El-Amier et al. [11]. The xero-halophytes of the Nile Delta coastal desert were also studied by many workers such as Zahran et al. [12], Serag [13], Zahran and El-Amier [14], El-Amier et al. [15]. However, the natural plant communities in the Eastern desert of Egypt were studied by several workers e.g. Zahran and Willis [4], Abd El-Ghani et al. [16], Salama et al. [17], El-Amier and Abdulkader [18] and Abd El-Ghani et al. [19]. Thus, the main objective of the present investigation was to study the abundance and distributional behavior of Z. coccineum and to evaluate the various edaphic factors supporting its growth.

#### 2. MATERIALS AND METHODS

#### 2.1 Studied Areas

The Deltaic Mediterranean coastal land of Egypt extends from Abu-Quir (in the west, Long. 32°19' E) to Port-Said (in the east Long.31°19' E) with a length of about 180 km, and with a width in a N-S direction for about 15 km from the coast [20,4]. On the other hand, Cairo-Suez desert road is located in the northern part of the Eastern Desert of Egypt (Galalah Desert) extends for about 130 Km long. This locality represents the natural xeric habitat which is mainly inhabited by xerophytic vegetation. The gravel desert is one of the most characteristic features of this road.

According to the map of the world distribution of arid regions, the climate of the whole stretch of the Mediterranean coastal desert is, generally, less arid than the remaining southern parts of Egypt [21]. The climatic conditions are warm summers ( $20-31^{\circ}C$ ) and mild winters ( $10-20^{\circ}C$ ). Relative humidity ranges from 76% to 74% in January and 83% to 75% in July. On the other hand, the climate of the Red Sea coastal land of Egypt is arid. Temperature is high and ranges between 14 and 21.7°C in winter and 23.1–46.1°C in summer. Relative humidity ranges from 43% in summer to 65% in winter. The mean annual rainfall ranges from 25 mm in Suez to 3.4 mm in Qusseir [4].



El-Amier et al.; JAERI, 6(4): 1-17, 2016; Article no.JAERI.22640

Fig. 1. Map of Egypt showing the studied areas

#### 2.2 Estimation of Species Abundance

Sixty stands (10×10 m) were selected in coastal (Deltaic Mediterranean coast) and inlands desert (Cairo-Suez desert road) of Egypt. These stands were chosen to cover different habitat types supporting the growth of Z. coccineum. The density of each plant species was measured by counting the number of individuals of the species within randomly stands [22]. The plant cover of each species in the surveyed stands was measured by using the line intercept method [23]. Relative values of density and cover were calculated and estimate of its importance value (IV=200) for each plant species in each stand. The description and classification of life-forms in the present study were carried out according to Raunkiaer [24]. The nomenclature and identification of the recorded species were done according to Boulos [25].

# 2.3 Laboratory Analysis

For physical and chemical analysis, one composite soil sample was collected from each

stand (profile 0-50 cm). Soil texture, soil porosity, water-holding capacity, oxidizable organic carbon, calcium carbonates, chlorides, sulphats, carbonates and bicarbonates were determined according to Piper [26]. Jackson [27] and Pierce et al. [28]. Electrical - pH meter with glass electrode was used to determine the soil reaction. Conductivity was expressed as µmhos/cm and measured by YSI Incorporated Model 33 conductivity meter. Concentrations of the cations  $Na^+$  and  $K^+$  was estimated using Flame photometer [29]. Ca<sup>++</sup> and Mg<sup>++</sup> were determined by using atomic absorption spectrophotometer (A Perkin-Elemer, Model 2380, USA). Sodium adsorption ratio (SAR) and potassium adsorption ratio (PAR) were calculated according to McKell and Goodin [30].

#### 2.4 Multivariate Analysis

Two trends of multivariate analysis were applied in the present study namely classification and ordination. The classification technique was the Two Way Indicator Species Analysis (TWINSPAN) described by Hill et al. [31], while the ordination technique was the Canonical Correspondence Analysis (CCA) described by ter Braak [32].

#### 2.5 Statistical Analyses

One-way analysis of variance (ANOVA) was applied to assess the significance of variation in the environmental variables with equal replication using the COSTAT program.

# 3. RESULTS AND DISCUSSION

# **3.1 Floristic Composition**

The vegetation structure in the study area is relatively simple, in which the species have to withstand the harsh environmental conditions. This it can be reflected by the presence of several highly adapted and drought-resistant species. The floristic diversity of the study area included 79 species of the vascular plants (39 perennials, one biennial and 39 annuals) belonging to 63 genera and related to 24 families indicating the predominance of perennials. The highest number of species (60 species; 29 perennials, one biennial and 30 annuals) is recorded in the inland desert habitat which is represented by about 75.94% of the total recorded species, while the costal desert habitat is represented by 35 species or about 44.30% (18 perennials and 17 annuals).

The percentage of the life span in the current study varied in two locations of the study area. In the Deltaic Mediterranean coast and North Galalah desert, The dominance of perennials may be related to the nature of the habitat types in the present study in which the reproductive capacity, ecological, morphological and genetic plasticity are the limiting factors [33,34]. On the other hand, the predominance of annuals can be attributed to time of study (March – May 2014) and short life cycle that enables them to resist the instability of the harsh condition [33,35].

The largest families were Asteraceae and Chenopodiaceae (13 species = 16.45% each) of the total recorded species, followed by Poaceae (10 species = 12.65%) then Cruciferae (7 species = 8.86%), Fabaceae (6 species = 7.59%) and Zygophyllaceae (5 species = 6.32%). These leading families were reported to be the most frequent in the desert of the Deltaic Mediterranean [5,36,11] and Eastern Desert [17,18]. Moreover, these families represent the most common in the Mediterranean North African flora [37]. The species composition of the studied area in the Nile Delta coast and Galalah desert varied considerably from those of the western Mediterranean coast. This may be attributed mainly to the differences in the nature of soil sediments. The floristic elements of the western Mediterranean coastal belt enjoy better climatic conditions than those of the other parts of Egypt [4].

According to Raunkiaer [24], the life-forms of the wild species of the present study are grouped under five types (Table 1). The majority of the recorded species are therophytes (38 species = 46.83%) followed by chmaephytes (22 species = 27.84%), hemicryptophytes (9 species = 11.39%), cryptophytes (6 species=7.59) then nanophanerophytes attained value of 6.32% (5 species). It is evident that, the relative percentage of the life-form spectra varied from one habitat to the other (Fig. 2). Coastal and inland desert habitat can be grouped into five types of life forms therophytes (44.44 and 50.00%), chmaephytes (27.78 and 28.33%), hemicryptophytes (8.33 13.33%). and (13.89 cryptophytes and 1.67%). nanophanerophytes (5.56 and 6.67%). respectively. The above results agree with those of other studies such as El-Demerdash et al. [7], Abd EL-Ghani et al. [38] and El-Amier et al. [15.39].

The dominance of therophytes over the other life forms seems to be a response to Mediterranean climate, topography variation and biotic influence [40]. The highest values of hemicryptophytes and chamaephytes may be attributed to the ability of species to resist sand accumulation, grazing, drought and salinity [41].

Chorological analysis of the study area revealed that 32 species (about 40.51% of the total species) are Mediterranean taxa (11 Pluriregional, 16 Biregional and 5 Monoregional species), while Monoregional Saharo-Sindian is represented by 24 species (30.38%). On the other hand, Cosmopolitan and S-Z+SA-SI are represented by 6 species each, while the other floristic categories are poorly represented. Fig. 3 indicated that the floristic categories are varied from one habitat to another. The highest number of Mediterranean taxa is 18 species (51.43%) is recorded in coastal desert habitat, element includes Pluriregional this and Biregional (8 species = 22.86%, each) and Monoregional (2 species = 2.5%) species. In the inland desert habitat. the number of Mediterranean element is 24 species (40.0%). It classified into 6 species (10%) Pluriregional, 13 species (21.67%) Biregional and 5 species (8.33%) Monoregional.

The dominance of interregional species (bi- and pluri-regionals) over mono-regional ones is referred to the presence of interzonal habitats, such as anthropogenic or hydro-, halo- and

psammophilous sites [42]. In addition to, the dominance of Saharo-Sindian chorotypes, either pure or penetrated into other regions reflect the effect of both Mediterranean and Saharo-Sindian chorotypes in the vegetation of the study area. Similar results were reported in other studies e.g. Galal and Fawzy [36]; Abd EL-Ghani et al. [38] and El-Amier et al. [11,39].

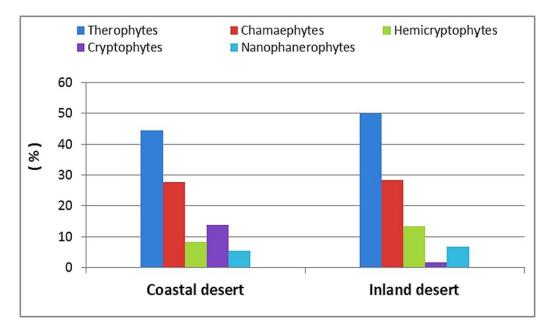


Fig. 2. Plant life form spectra in the coastal and inland desert

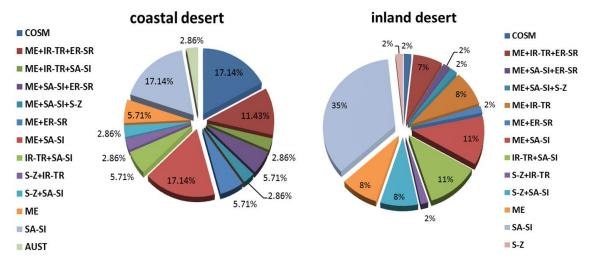


Fig. 3. Chorotype spectrum diagram of the coastal and inland desert

#### El-Amier et al.; JAERI, 6(4): 1-17, 2016; Article no.JAERI.22640

| Species  | Duration |     | Chorotypes     | Phytogeographi | ical regions  | Р%    |
|--|----------|-----|----------------|----------------|---------------|-------|
|  |          |     |                | Coastal desert | Inland desert |       |
| Aizoaceae                                      |          |     |                |                |               |       |
| Mesembryanthemum crystallinum L.               | Ann      | Th  | ME+ER-SR       | +              | +             | 13.33 |
| Mesembryanthemum forsskaolii Hochst. ex Boiss. | Ann      | Ph  | SA-SI          | -              | +             | 6.67  |
| Mesembryanthemum nodiflorum L.                 | Ann      | Th  | ME+SA-SI+ER-SR | +              | +             | 33.33 |
| Amaranthaceae                                  |          |     |                |                |               |       |
| Aerva javanica (Burm.f.) Juss. ex Schult.      | Per      | Ch  | SA-SI + S-Z    | -              | +             | 1.67  |
| Asclepiadaceae                                 |          |     |                |                |               |       |
| Cynanchum acutum L.                            | Per      | Н   | ME+IR-TR       | -              | +             | 3.33  |
| Asteraceae                                     |          |     |                |                |               |       |
| Anthemis cotula L.                             | Ann      | Th  | ME             | -              | +             | 3.33  |
| Centaurea aegyptiaca L.                        | Bi       | Th  | SA-SI          | -              | +             | 5.00  |
| Echinops spinosus L.                           | Per      | Н   | ME+SA-SI       | -              | +             | 3.33  |
| Ifloga spicata (Forssk.) Sch.Bip.              | Ann      | Th  | SA-SI          | +              | +             | 10.00 |
| Launaea mucronata (Forssk.) Muschl.            | Per      | Н   | ME+SA-SI       | +              | +             | 5.00  |
| Launaea nudicaulis (L.) Hook.f.                | Per      | Н   | SA-SI          | +              | +             | 11.67 |
| Launaea spinosa (Forssk.) Sch.Bip. ex Kuntze   | Per      | Ch  | SA-SI          | -              | +             | 1.67  |
| Limbarda crithmoides (L.) Dumort.              | Per      | Ch  | ME+ER-SR+SA-SI | +              | -             | 1.67  |
| Pluchea dioscoridis (L.) DC.                   | Per      | Nph | SA-SI + S-Z    | +              | -             | 1.67  |
| <i>Pulicaria undulata</i> (L.) C. A. Mey.      | Per      | Ch  | SA-SI          | -              | +             | 5.00  |
| Reichardia tingitana (L.) Roth                 | Ann      | Th  | ME+IR-TR       | -              | +             | 5.00  |
| Senecio glaucus L.                             | Ann      | Th  | ME+IR-TR+ER-SR | +              | +             | 45.00 |
| Volutaria lippii (L.) Cass. ex Maire           | Ann      | Th  | SA-SI          | -              | +             | 3.33  |
| Boraginaceae                                   |          |     |                |                |               |       |
| Alkanna lehmanii (L.) Boiss.                   | Per      | н   | ME             | -              | +             | 3.33  |
| Brassicaceae                                   |          |     |                |                |               |       |
| Cakile maritima Scop.                          | Ann      | Th  | ME+ER-SR       | +              | -             | 26.67 |
| Diplotaxis acris (Forssk.) Boiss.              | Ann      | Th  | SA-SI          | -              | +             | 3.33  |

Table 1. Floristic composition, life forms and chorotype of the recorded plant species in the different habitats of the study area

| El-Amier et al.; JAERI, 6(4 | (4): 1-17, | 2016; Article no. | JAERI.22640 |
|-----------------------------|------------|-------------------|-------------|
|-----------------------------|------------|-------------------|-------------|

| Species                                     | Duration | Life form Chorotypes |                | Phytogeographical regions |               | Р%    |  |
|---|----------|----------------------|----------------|---------------------------|---------------|-------|--|
|   |          |                      |                | Coastal desert            | Inland desert | 8.33  |  |
| Diplotaxis harra (Forssk.) Boiss.           | Per      | Ch                   | ME+SA-SI       | -                         | +             |       |  |
| Erysimum repandum L.                        | Ann.     | Th                   | ME+IR-TR+ER-SR | -                         | +             | 1.67  |  |
| Farsetia aegyptia Turra                     | Per      | Ch                   | SA-SI + S-Z    | -                         | +             | 13.33 |  |
| Matthiola longipetala (Vent.) DC.           | Ann.     | Th                   | ME+IR-TR       | -                         | +             | 10.00 |  |
| Zilla spinosa (L.) prantl                   | per      | Ch                   | SA-SI          | -                         | +             | 38.33 |  |
| Caryophyllaceae                             |          |                      |                |                           |               |       |  |
| Gypsophila capillaris (Forssk.) C. Chr.     | Per      | Н                    | IR-TR+SA-SI    | -                         | +             | 5.00  |  |
| Herniaria hemistemon J. Gay                 | Ann.     | Th                   | ME+ SA-SI      | -                         | +             | 1.67  |  |
| Chenopodiaceae                              |          |                      |                |                           |               |       |  |
| Anabasis articulata (Forssk.) Moq.          | Per      | Ch                   | IR-TR+SA-SI    | +                         | +             | 15.00 |  |
| Arthrocnemum macrostachyum (Moric.) K. Koch | Per.     | Ch                   | ME+ SA-SI      | +                         | +             | 6.67  |  |
| Atriplex lindleyi Moq.                      | Ann      | Th                   | ME+IR-TR+ER-SR | +                         | +             | 6.67  |  |
| Atriplex prostrata Boucher ex DC.           | Ann.     | Th                   | ME+IR-TR+ER-SR | +                         | -             | 1.67  |  |
| Atriplex semibaccata R. Br.                 | Per      | Н                    | AUST           | +                         | -             | 1.67  |  |
| Bassia indica (Wight) A.J.Scott             | Ann      | Th                   | IR-TR+S-Z      | +                         | +             | 43.33 |  |
| Bassia muricata (L.) Asch.                  | Ann      | Th                   | IR-TR+SA-SI    | -                         | +             | 16.67 |  |
| Chenopodium murale L.                       | Ann.     | Th                   | COSM           | +                         | +             | 25.00 |  |
| Halocnemum strobilaceum (Pall.) M. Bieb.    | Per      | Ch                   | ME+IR-TR+SA-SI | +                         | -             | 18.33 |  |
| Haloxylon salicornicum (Moq.)               | Per      | Ch                   | SA-SI          | -                         | +             | 36.67 |  |
| Salsola kali L.                             | Ann      | Ch                   | COSM           | +                         | -             | 10.00 |  |
| Suaeda maritima (L.) Dumort.                | Ann      | Th                   | COSM           | +                         | -             | 3.33  |  |
| Suaeda pruinosa Lange                       | Per      | Ch                   | ME             | +                         | +             | 5.00  |  |
| Cleomaceae                                  |          |                      |                |                           |               |       |  |
| Cleome amblyocarpa Barratte & Murb.         | Ann.     | Th                   | SA-SI          | -                         | +             | 5.00  |  |
| Convolvulaceae                              |          |                      |                |                           |               |       |  |
| Convolvulus lanatus Vahl                    | Per      | Ch                   | SA-SI          | +                         | -             | 3.33  |  |
| Euphorbiaceae                               |          |                      |                |                           |               |       |  |
| Euphorbia retusa Forssk.                    | Ann.     | Th                   | SA-SI          | -                         | +             | 13.33 |  |

| El-Amier et al.; JAERI, 6 | (4): 1-17, 2016: | Article no.JAERI.22640 |
|---------------------------|------------------|------------------------|

| Species                                    | Duration Life |       | Chorotypes     | Phytogeograph  | ical regions  | Р%    |
|--|---------------|-------|----------------|----------------|---------------|-------|
|  |               |       |                | Coastal desert | Inland desert |       |
| Fabaceae                                   |               |       |                |                |               |       |
| Astragalus bombycinus Boiss.               | Ann           | Н     | IR-TR+SA-SI    | -              | +             | 5.00  |
| Astragalus spinosus (Forssk.) Muschl.      | Per           | Ch    | IR-TR+SA-SI    | -              | +             | 1.67  |
| Lotus halophilus Boiss. & Spruner          | Ann           | Th    | ME+SA-SI       | +              | -             | 3.33  |
| Lotus glinoides Delile                     | Ann           | Th    | S-Z            | -              | +             | 5.00  |
| Retama raetam (Forssk.) Webb & Berthel.    | Per           | Nph   | SA-SI          |                | +             | 6.67  |
| Trigonella stellata Forssk.                | Ann           | Th    | IR-TR+SA-SI    | -              | +             | 3.33  |
| Geraniaceae                                |               |       |                |                |               |       |
| Erodium laciniatum (Cav.) Willd.           | Ann           | Th    | ME             | -              | +             | 6.67  |
| Lamiaceae                                  |               |       |                |                |               |       |
| Lavandula coronopifolia Poir.              | Per           | Ch    | SA-SI          | -              | +             | 1.67  |
| Malvaceae                                  |               |       |                |                |               |       |
| Malva parviflora L.                        | Ann           | Th    | ME+IR-TR       | -              | +             | 6.67  |
| Neuradaceae                                |               |       |                |                |               |       |
| Neurada procumbens L.                      | Ann           | Th    | SA-SI + S-Z    | -              | +             | 1.67  |
| Plantaginaceae                             |               |       |                |                |               |       |
| Plantago notata Lag.                       | Ann           | Th    | IR-TR+SA-SI    | -              | +             | 6.67  |
| Poaceae                                    |               |       |                |                |               |       |
| Aegilops kotschyi Boiss.                   | Ann           | Th    | IR-TR+SA-SI    | +              | -             | 5.00  |
| Cynodon dactylon (L.) Pers.                | Per           | G     | COSM           | +              | -             | 1.67  |
| Hordium murinum L.                         | Ann           | Th    | ME+IR-TR+ER-SR | +              |               | 6.67  |
| Lasiurus scindicus Henrard                 | Per           | G     | SA-SI+S-Z      | -              | +             | 1.67  |
| Parapholis incurva (L.) C.E. Hubb          | Ann           | Th    | ME+IR-TR+ER-SR | -              | +             | 1.67  |
| Panicum turgidum Forssk.                   | Per           | Н     | SA-SI          | -              | +             | 6.67  |
| Phragmites australis (Cav.) Trin.ex Steud. | Per           | G, He | COSM           | +              | -             | 11.67 |
| Poa annua L.                               | Ann           | Th    | COSM           | +              | -             | 10.00 |
| Sporobolus spicatus (Vahl) Kunth           | Per           | G     | S-Z-SA-SI-ME   | +              | -             | 1.67  |
| Stipagrostis lanata (Forssk.) De Winter    | Per           | G     | SA-SI          | +              | -             | 1.67  |

| Species                          | Duration | Life form | Chorotypes   | Phytogeographical regions |               | <b>P%</b> |
|----------------------------------|----------|-----------|--------------|---------------------------|---------------|-----------|
|                                  |          |           |              | Coastal desert            | Inland desert |           |
| Polygonaceae                     |          |           |              |                           |               |           |
| Emex spinosa (L.) Campd.         | Ann      | Th        | ME+SA-SI     | +                         | +             | 13.33     |
| Rumex pictus Forssk.             | Ann      | Th        | ME+SA-SI     | +                         | -             | 10.00     |
| Rumex vesicarius L.              | Ann      | Th        | ME+SA-SI+S-Z | -                         | +             | 15.00     |
| Resedaceae                       |          |           |              |                           |               |           |
| Ochradenus baccatus Delile       | Per      | Nph       | SA-SI        | -                         | +             | 8.33      |
| Reseda decursiva Forssk.         | Ann      | Th        | SA-SI        | -                         | +             | 3.33      |
| Scrophulariaceae                 |          |           |              |                           |               |           |
| Kichxia aegyptiaca (L.) Nabelek  | Per      | Ch        | ME+SA-SI     | -                         | +             | 1.67      |
| Solanaceae                       |          |           |              |                           |               |           |
| Hyoscyamus muticus L.            | Per      | Ch        | SA-SI        | -                         | +             | 6.67      |
| Tamaricaceae                     |          |           |              |                           |               |           |
| Tamarix aphylla (L.) H. Karst.   | Per      | NPH       | SA-SI+S-Z    | -                         | +             | 3.33      |
| Tamarix nilotica (Ehrenb.) Bunge | Per      | NPH       | SA-SI        | +                         | +             | 8.33      |
| Zygophyllaceae                   |          |           |              |                           |               |           |
| Zygophyllum aegptium Hosny       | Per      | Ch        | ME           | +                         | +             | 13.33     |
| Zygophyllum coccinum L.          | Per      | Ch        | SA-SI        | +                         | +             | 100.00    |
| Fagonia mollis Delile            | Per      | Ch        | SA-SI        | -                         | +             | 18.33     |
| Zygophyllum album L.F.           | Per      | Ch        | SA-SI+ME     | +                         | -             | 13.33     |
| Zygophyllum simplex L.           | Ann      | Th        | SA-SI        | -                         | +             | 35.00     |

Per = Perennials, Bi = Biennials, Ann = Annuals, Th = Therophytes, H = Hemicryptophytes, G = Geophytes, He = Helophytes, Nph = Nanophanerophytes, Ch = Chamaephytes, PAN = Pantropical, PAL = Palaeotropical, NEO = Neotropical, ME = Mediterranean, SA-SI = Saharo-Sindian, COSM = Cosmopolitan, ER-SR = Euro-Siberian, IR-TR = Irano-Turanian, S-Z = Sudano-Zambezian, Cult. & Nat. = Cultivated and Naturalized, AUST = Australian and P = Presence.

#### 3.2 Classification of Vegetation

Application of TWINSPAN classification based on the importance values of 79 plant species recorded in 60 sampled stands representing the costal desert and inland desert habitat led to the recognition of four vegetation groups (Fig. 2), the vegetational composition of these groups are presented in Table 2.

#### <u>3.2.1 Group (A): Zygophyllum coccinum</u> group

This group was the least diversified (24 species) among the recognized groups with 7 stands dominated by *Z. coccinum*. Stands of this group were found on soil rich in its sand, organic carbon and sulphates and lowest levels of silt, calcium carbonate, EC and cations (Table 2). The other importance species are *Ifloga spicata*, *Mesembryanthemum nodiflorium*, *Poa annua*, *Senecio glaucus* and *Z. album*. Six sporadic species were *Aegilops kotschyi*, *Convolvulus lanatus*, *Cynodon dactylon*, *Lotus halophilus*, *Sporobolus spicatus* and *Stipagrostis lanata* recorded in this group (Table 3).

#### 3.2.2 Group (B): Zygophyllum coccinum group

This is the largest group (22 stands) of the studied communities. Thirty three species were recorded in this group. The soil of this group was characterized the electrical by highest conductivity, anions and cations (Table 3). Sporadic species included six species. Arthrocnemum macrostachyum, Atriplex prostrata. Limbarda cvithmoides. Pluchea dioscoridis, Suaeda maritima and S. pruinosa. The other importance species are Bassia indica, M. nodiflorum, Senecio glaucus, Z. aegptium, Z. album (indicator species) (Table 2). The other indicator species in this group is Anabasis articulata.

#### 3.2.3 Group (C): Haloxylon salicornicum and Zygophyllum coccinum group

It is the most diversified group (50 species) among the separated vegetation groups, consists of 14 stands. This group attained the highest level of sand, silt, electrical conductivity, calcium carbonate and cations (Table 3). Twenty sporadic species were included, amongst others *Aerva javanica*, *Alkanna lehmanii*, *Diplotaxis acris*, *Erodium laciniatum*, *Erysimum repandum*, and *Euphorbia retusa*. The other important species in this group are Ochradenus baccatus, Senecio glaucus, Zilla spinosa and Zygophyllum simplex (Table 2). The indicator species in this group are Chenopodium murale and Launaea nudicaulis.

#### <u>3.2.4 Group (D): Haloxylon salicornicum</u> group

This group comprised 32 species recorded from 17 stands. The stands of this group characterized by soil with the highest levels of sand and silt fractions, porosity, calcium carbonate and moderates levels of electrical conductivity, chlorides, sulphates and cations (Table 3). Sporadic species included six species, *Echinops spinosus, Herniaria hemistemon, Kichxia aegyptiaca, Lasiurus scindicus, Panicum turgidum* and *Pulicaria undulata.* The other common important species is *Fagonia mollis, Retama raetam, Zilla spinosa, Z. coccinum* and *Z. simplex.* 

The desert vegetation in Egypt is the most important and characteristic type of natural plant life. The perennial plant cover forms the permanent framework of the desert vegetation and is the best indicator of the habitat conditions. The identified vegetation groups in the current study were more or less similar with those investigated by Zahran et al. [6], Abd El-Ghani [45], Abd El-Ghani et al. [38], Salama et al. [17,43] and El-Amier et al. [11, 39,44].

# 3.3 Ordination of Sampled Stands

It is clearly that the vegetation groups yielded by TWINSPAN classification are markedly distinguishable and having obvious pattern of segregation on the ordination planes. All the vegetation groups in two different habitats are located on the positive sides of the first and second axes.

As shown in Fig. 3, groups A and B dominated by Z. coccinum that separated at left side of the DCA, where group A at the lower part and group B at the upper part. In addition these two groups are superimposed. On the other hand and group co-dominated С is also by Haloxylon salicornicum and Z. coccinum separated at upper part of right side of DCA. Finally, group D is dominated by Haloxylon salicornicum separated at lower part of right side the DCA diagram. The obtained results concerning the DCA ordination in the present investigation were in agreement with the studies carried out by Deweeb [46], Khorshied [47] and Ramez [48].

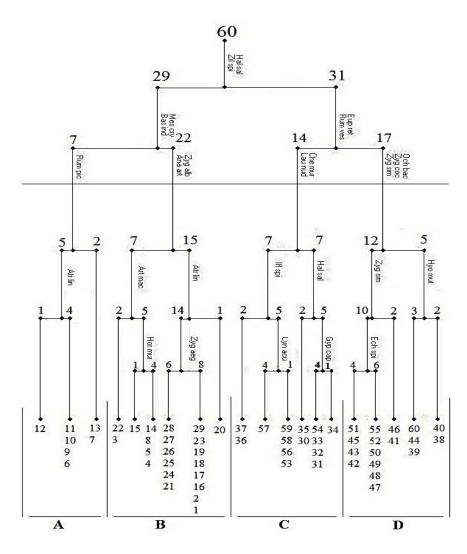


Fig. 4. Two Way Indicator Species Analysis (TWINSPAN) dendrogram of the 60 sampled stands based on the importance values of the 79 species. The indicator species are abbreviated by the first three letters of genus and species respectively

#### 3.4 Soil-vegetation Relationships

The relationship between vegetation and soil variables is indicated on the ordination diagram produced by Canonical Correspondence Analysis (CCA) of the biplot of species-soil factors Fig. 6. It is clear that, sodium, magnesium, SAR, PAR, EC and pH were the most effective soil factors which showed high significant correlations with the first and second axes of CCA ordination diagram.

The important species (*Z. aegyptium, Z. album* and *Bassia indica*) in group B, *Z. album* is

important in group A, Z. Simplex is important in each groups C and D. The indicator species (Launia nudicaulis, Z. album and Z. simplex) in groups C, B and D, respectively were separated at the upper right side of CCA-biplot diagram. These species showed a close relationship with carbonate. While, calcium Haloxylon salicornicum is dominant species in groups C and D, Mesembryanthemum nodiflorium is important species in groups A and B groups and Fagonia mollis is important in group D are segregated at the upper left side of the diagram. These species exhibited a clear relationship with organic carbon and clay.

| Species  | Vegetation groups |           |              |           |  |
|--|-------------------|-----------|--------------|-----------|--|
|  | Α                 | В         | С            | D         |  |
| No. of stands                                  | 7                 | 22        | 14           | 17        |  |
| No. of species                                 | 24                | 33        | 50           | 32        |  |
| Aegilops kotschyi Boiss.                       | 5.14              | -         | -            | -         |  |
| Aerva javanica (Burm.f.) Juss. ex Schult.      | -                 | -         | 0.51         | -         |  |
| Alkanna lehmanii (L.) Boiss.                   | -                 | -         | 0.74         | -         |  |
| Anabasis articulata (Forssk.) Moq.             | 0.80              | 5.98      | 3.91         | 1.24      |  |
| Anthemis cotula L.                             | -                 |           | 0.57         | -         |  |
| Arthrocnemum macrostachyum (Moric.) K. Koch    | -                 | 3.63      | -            | -         |  |
| Astragalus bombycinus Boiss.                   | -                 | -         | 1.86         | -         |  |
| Astragalus spinosus (Forssk.) Muschl.          | -                 | -         | 0.16         | -         |  |
| Atriplex lindleyi Moq.                         | 0.57              | 1.05      | 0.39         | 1.80      |  |
| Atriplex prostrata Boucher ex DC.              | -                 | 0.61      | -            | -         |  |
| Atriplex semibaccata R. Br.                    | -                 | -         | -            | -         |  |
| Bassia indica (Wight) A.J.Scott                | 4.55              | 22.30     | 2.74         | 2.59      |  |
| Bassia muricata (L.) Asch.                     | -                 | 0.47      | 7.21         | 1.85      |  |
| Cakile maritima Scop.                          | 8.09              | 5.65      | -            | -         |  |
| Centaurea aegyptiaca L.                        | -                 | -         | 0.30         | 0.70      |  |
| Chenopodium murale L.                          | _                 | 3.39      | 3.46         | 2.43      |  |
| Cleome amblyocarpa Barratte & Murb.            | _                 | -         | 1.55         | 0.72      |  |
| Convolvulus lanatus V ahl                      | 3.82              | _         | -            | -         |  |
| Cynanchum acutum L.                            | -                 | -         | -<br>1.94    | -<br>1.07 |  |
| Cynodon dactylon (L.) Pers.                    | -<br>1.10         | -         | -            | -         |  |
| Diplotaxis acris (Forssk.) Boiss.              | -                 | -         | -<br>3.43    |           |  |
|  | -                 | -<br>0.77 | 3.43<br>3.87 | -<br>1.19 |  |
| Diplotaxis harra (Forssk.) Boiss.              | -                 |           |              |           |  |
| Echinops spinosus L.                           | -                 | -         | -            | 2.83      |  |
| Emex spinosa (L.) Campd.                       | 1.95              | 2.67      | 1.53         | -         |  |
| <i>Erodium laciniatum</i> (Cav.) Willd.        | -                 | -         | 2.46         | -         |  |
| Erysimum repandum L.                           | -                 | -         | 0.29         | -         |  |
| Euphorbia retusa Forssk.                       | -                 | -         | 5.32         | -         |  |
| Fagonia mollis Delile                          | -                 | 0.58      | 3.79         | 8.63      |  |
| Farsetia aegyptia Turra                        | -                 | -         | 2.29         | 5.35      |  |
| <i>Gypsophila capillaris</i> (Forssk.) C. Chr. | -                 | -         | 2.77         | -         |  |
| Halocnemum strobilaceum (Pall.) M. Bieb.       | -                 | 5.83      | 4.00         | -         |  |
| Haloxylon salicornicum (Moq.)                  | -                 | 1.52      | 22.85        | 37.28     |  |
| Herniaria hemistemon J. Gay                    | -                 | -         | -            | 0.58      |  |
| Hordium murinum L.                             | 5.98              | 1.08      | -            | -         |  |
| Hyoscyamus muticus L.                          | -                 | -         | 2.04         | 1.42      |  |
| <i>Ifloga spicata</i> (Forssk.) Sch.Bip.       | 12.27             | -         | 0.51         | -         |  |
| Kichxia aegyptiaca (L.) Nabelek                | -                 | -         | -            | 0.58      |  |
| Lasiurus scindicus Henrard                     | -                 | -         | -            | 0.62      |  |
| Launaea mucronata (Forssk.) Muschl.            | -                 | -         | 1.09         | -         |  |
| Launaea nudicaulis (L.) Hook.f.                | 1.34              | 0.83      | 7.00         | -         |  |
| Launaea spinosa (Forssk.) Sch.Bip. ex Kuntze   | -                 | -         | 1.58         | -         |  |
| Lavandula coronopifolia Poir.                  | -                 | -         | 0.68         | -         |  |
| Limbarda cvithmoides (L.) Dumort.              | -                 | 0.37      | -            | -         |  |
| Lotus glinoides Delile                         | -                 | -         | 1.89         | -         |  |
| Lotus halophilus Boiss.& Spruner               | 2.33              | -         | -            | -         |  |
| Malva parviflora L.                            | -                 | 0.48      | 4.43         | -         |  |
| Matthiola longipetala (Vent.) DC.              | -                 | 0.32      | 5.48         | 3.13      |  |
| Mesembryanthemum crystallinum L.               | 8.03              | 0.94      | -            | -         |  |
| Mesembryanthemum forsskaolii Hochst.ex Boiss.  | -                 | -         | 3.23         | -         |  |
| Mesembryanthemum nodiflorum L.                 | 9.78              | 21.69     | 0.20         |           |  |

 
 Table 2. Mean values of the importance value of indicator and preferential species in the different vegetation groups resulting from TWINSPAN classification of the study area

| Species                                    | Vegetation groups |       |       |       |  |
|--|-------------------|-------|-------|-------|--|
| •  | Α                 | В     | C     | D     |  |
| Neurada procumbens L.                      | -                 | -     | 0.38  | -     |  |
| Ochradenus baccatus Delile                 | -                 | -     | 8.52  | 7.10  |  |
| Panicum turgidum Forssk.                   | -                 | -     | -     | 4.45  |  |
| Parapholis incurva (L.) C.E. Hubb          | -                 | -     | 0.89  | -     |  |
| Phragmites australis (Cav.) Trin.ex Steud. | 1.27              | 5.76  | 0.38  | -     |  |
| Plantago notata Lag.                       | -                 | -     | 3.19  | -     |  |
| Pluchea dioscoridis (L.) DC.               | -                 | 1.05  | -     | -     |  |
| Poa annua L.                               | 15.97             | -     | -     | 2.19  |  |
| Pulicaria undulata (L.) C. A. Mey.         | -                 | -     | -     | 3.67  |  |
| Reichardia tingitana (L.) Roth             | -                 | -     | 1.72  | 0.56  |  |
| Reseda decursiva Forssk.                   | -                 | -     | 1.37  | -     |  |
| Retama raetam (Forssk.) Webb & Berthel.    | -                 | -     | -     | 10.58 |  |
| Rumex pictus Forssk.                       | 6.63              | -     | -     | 0.31  |  |
| Rumex vesicarius L.                        | -                 | 0.42  | 5.55  | 0.72  |  |
| Salsola kali L.                            | 0.31              | 1.83  | -     |       |  |
| Senecio glaucus L.                         | 16.91             | 16.45 | 7.70  | 1.50  |  |
| Sporobolus spicatus (Vahl) Kunth           | 3.20              | -     | -     | -     |  |
| Stipagrostis lanata (Forssk.) De Winter    | 1.65              | -     | -     | -     |  |
| Suaeda maritima (L.) Dumort.               | -                 | 1.83  | -     | -     |  |
| Suaeda pruinosa Lange                      | -                 | 3.35  | -     | -     |  |
| Tamarix aphylla (L.) H. Karst.             | -                 | -     | 3.54  | 1.38  |  |
| Tamarix nilotica (Ehrenb.) Bunge           | -                 | 5.06  | 0.90  | -     |  |
| Trigonella stellata Forssk.                | -                 | -     | 1.92  | -     |  |
| Volutaria lippii (L.) Cass. ex Maire       | -                 | -     | 2.24  | 0.47  |  |
| Zilla spinosa (L.) prantl                  | -                 | 0.52  | 18.23 | 25.34 |  |
| Zygophyllum aegptium Hosny                 | 3.95              | 8.70  | -     | -     |  |
| Zygophyllum album L.F.                     | 11.23             | 6.61  | -     | -     |  |
| Zygophyllum coccinum L.                    | 73.15             | 67.76 | 20.75 | 35.87 |  |
| Zygophyllum simplex L.                     | -                 | 0.52  | 15.23 | 31.55 |  |

El-Amier et al.; JAERI, 6(4): 1-17, 2016; Article no.JAERI.22640

# Table 3. Mean and standard error of the different soil variables in the stands representing thedifferent vegetation groups obtained by TWINSPAN classification in the study area

| Soil varia        | ble                        | Vegetation groups |                |              |              |                    |
|-------------------|----------------------------|-------------------|----------------|--------------|--------------|--------------------|
|                   |                            | Α                 | В              | C            | D            | _                  |
| pН                |                            | 8.65±0.12         | 8.50±0.10      | 8.17±0.05    | 8.12±0.04    | 0.50 <sup>ns</sup> |
| EC (µmhc          | os/cm)                     | 276.81±8.23       | 2132.02±47.46  | 553.86±11.63 | 373.53±8.32  | 850.37*            |
| Sand              |                            | 90.20±1.32        | 86.92±1.30     | 85.57±1.69   | 87.82±1.23   | 6.11 <sup>ns</sup> |
| Silt              |                            | 7.66±1.53         | 10.60±1.05     | 12.84±1.56   | 10.64±1.10   | 5.65 <sup>ns</sup> |
| Clay              |                            | 1.76±0.29         | 2.49±0.38      | 1.59±0.17    | 1.59±0.18    | 1.10 <sup>ns</sup> |
| Porosity          |                            | 28.68±1.62        | 29.32±1.06     | 27.94±0.80   | 30.71±1.21   | 5.60 <sup>ns</sup> |
| WHC               | %                          | 24.65±1.81        | 25.69±1.09     | 23.10±1.04   | 26.13±1.50   | 4.74 <sup>ns</sup> |
| CaCO <sub>3</sub> | 6                          | 4.24±0.81         | 17.79±3.25     | 24.94±2.99   | 24.89±2.79   | 11.77**            |
| 00                |                            | 0.18±0.02         | 0.23±0.02      | 0.14±0.01    | 0.15±0.01    | 0.07 <sup>ns</sup> |
| Cl                |                            | 0.06±0.01         | 0.55±0.15      | 0.06±0.01    | 0.05±0.01    | 0.15 <sup>ns</sup> |
| HCO₃              |                            | 1.33±0.09         | 1.35±0.08      | 1.23±0.09    | 1.30±0.09    | 0.41 <sup>ns</sup> |
| SO4               |                            | 0.22±0.06         | 0.20±0.03      | 0.20±0.05    | 0.18±0.04    | 0.21 <sup>ns</sup> |
| Na⁺               | D                          | 197.44±61.19      | 1769.14±427.89 | 387.89±84.35 | 239.58±55.18 | 643.59*            |
| $K^{+}$           | g/1000<br>ir dry<br>soil   | 21.97±6.57        | 198.86±44.24   | 41.69±8.72   | 28.40±5.99   | 60.17**            |
| Ca <sup>++</sup>  | mg/100g<br>air dry<br>soil | 57.09±17.01       | 531.22±114.74  | 114.74±24.16 | 77.16±16.53  | 171.14'            |
| Mg <sup>++</sup>  | Ε "                        | 28.27±8.51        | 262.56±58.76   | 54.01±11.44  | 36.49±7.81   | 80.16*             |
| SAR               |                            | 28.47±4.15        | 78.04±10.53    | 38.82±4.64   | 30.20±3.21   | 27.14*             |
| PAR               |                            | 3.19±0.43         | 8.61±1.02      | 4.26±0.44    | 3.54±0.32    | 2.21 <sup>ns</sup> |

WHC= Water-holding capacity, OC= Organic carbon, EC= Electrical conductivity, SAR= sodium adsorption ratio, PAR= Potassium adsorption ratio, ns= non-significance, \* P < 0.05, \*\* P < 0.01

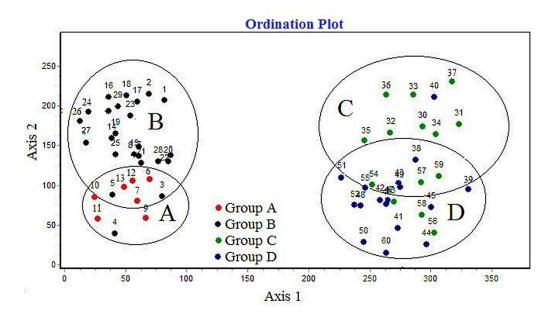


Fig. 5. Detrended Correspondence Analysis (DCA) ordination of the 60 stands with vegetation groups of the study areas in North Nile Delta and North Galalah Desert

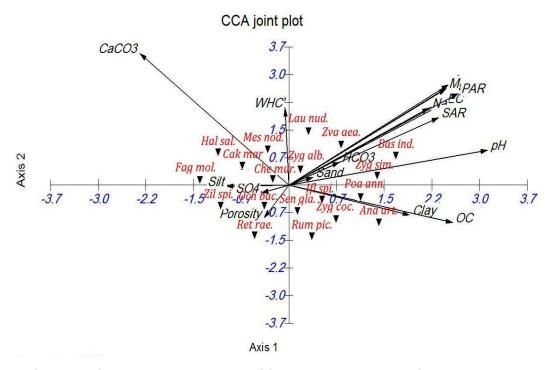


Fig. 6. Canonical Correspondence Analysis (CCA) ordination diagram of plant species with soil variables represented by arrows in the study area. The indicator and preferential species are abbreviated to the first four letters of the genus and species respectively

On the other hand, *Z. coccineum* is dominant in A and B, and codominant in group C, the important species (*Ifloga spicata, Senecio glaucus* and *Poa annua*) of group A, *Senecio* 

glaucus important species of groups B and C, Anabasis articulata is indicator in group B and Rumex pictus is indicator in group A are separated at lower right side of CCA biplot diagram. These species showed a close relationship with clay and organic carbon. The important species (*Zilla spinosa* and *Ochradenus baccatus*) in groups C and D as well as *Retama raetam* is important species in group D were separated at the lower left side of the diagram. These species showed a close relationship with silt, porosity and  $SO_4^-$ . Similar results are more or less comparable with those recorded in some other habitats [6,45,49,18].

# 4. CONCLUSION

The present study provides an analysis of floristic composition and vegetation structure of *Z. coccineum* community in coastal and inland desert of Egypt to help in management and conservation of these natural resources. *Z. coccineum* is the most famous *Zygophyllum* species in Egypt and Saudi Arabia. It shows wide soil range and occupies diverse habitats. Therefore, the conservation of natural habitats of this desert is vital importance. The recorded 79 plant species in the present study can play a vital role in the economic and medicinal purposes. Hence, the Egyptian desert need for judicious utilization and sustainable development.

# ACKNOWLEDGEMENTS

We would like to thank Dr. Ahmed M. Abd El-Gawad, Assistant Professor of plant ecology in Botany Department, Faculty of Science, Mansoura University for reviewing the manuscript.

# COMPETING INTERESTS

Authors have declared that no competing interests exist.

# REFERENCES

- 1. Hammoda HM, Ghazy NM, Harraz FM, Radwan MM, ElSohly MA, Abdallah II. Chemical constituents from *Tribulus terrestris* and screening of their antioxidant activity. Phytochemistry. 2013;92:153-159.
- 2. Hammad I, Qari SH. Genetic diversity among *Zygophyllum* (Zygophyllaceae) population based on RAPD analysis. Genet Mol Res. 2010;9:2412-2420.
- Batanouny KH, Ezzat NH. Ecophysiological studies on desert plants. I. Autecology of *Zygophyllum* species growing in Egypt. Oecologia. 1971;7:170-183.

- Zahran MA, Willis AJ. The vegetation of Egypt. 2nd ed. Springer. Netherlands; 2009.
- Zahran MA, El-Demerdash MA, Mashaly IA. Vegetation types of the Deltaic Mediterranean coast of Egypt and their environment. J. Veg. Sci. 1990;1:305-310.
- Zahran MA, El-Demerdash MA, Abu-Ziada ME, Serag MS. On the ecology of the Deltaic Mediterranean coast land, Egypt. Π.Sand Fromation of Damietta-port-Said Cost. Bull. Fac. Sci., Mansoura Univ. 1988;15(2):581-606.
- EI-Demerdash MA, Zahran MA, Serag MS. On the ecology of the Deltaic Mediterranean coastal Damietta-Port Said Coastal Region Arab. Gulf J. Sci. Res. 1990;8(3):103-119.
- El-Kady HF, Sharaf El-Din A. Roadside vegetation of Alexandria-Rosetta in the Nile Delta region. Delta J. Sci. 1993;17(2): 267-281.
- Shaltout XH, El-Kady HF, Al-Sodany YM. Vegetation analysis of the Mediterranean region of Nile Delta region. Vegetaton. 1995;116:73-83.
- EI-Halawany EF. Effect of protection on coastal and inland vegetation in the Wile Delta, Egypt. J. Union Arab Biol. 1999;9(B):71-84.
- El-Amier YA, El-Halawany EF, Abdullah TJ. Composition and diversity of plant communities in sand formations along the northern coast of the Nile Delta in Egypt. Res. J. Pharm., Biol. Chem. Sci. 2014a; 5(4):826-847.
- Zahran MA, Soliman MI, Serag MS. Analysis of habitats and anatomy of *Juncus subulatus* Forssk, Deltaic Mediterranean coast, Egypt. Arab Gulf J. Sci. Res. 1994;12(2):301-319.
- Serag MS. Ecology of four succulent halophytes in the Mediterranean coast of Damietta, Egypt. Estuarina, Coastal and Shelf Science. 1999;49:29-36.
- Zahran MA, El-Amier YA. Non-traditional fodders from the halophytic vegetation of the Deltaic Mediterranean coastal desert, Egypt. J. of Biological Sci. 2013;13:226-233.
- EI-Amier YA, EI-Halawany EF, Abed Zaid A. Ecological study on Senecio glaucus L. in the Deltaic Mediterranean coastal land of Egypt. J. of Environ. Sci., Mansoura Univ. 2014b;43(4):597-614.
- 16. Abd El-Ghani MM, Abo El-Kheir M, Abdel-Dayem M, Abd El-Hamid M. Vegetation

analysis and soil characteristics of five common desert climbing plants in Egypt. Turkish Journal of Botany. 2011;35:561–580.

- Salama FM, Suzan AS, Abd El-Gelil AA. Plant communities and floristic composition of the vegetation of Wadi Al-Assiuty and Wadi Habib in the Eastern Desert, Egypt. Notulae Scientia Biologicae. 2014a;6(2): 196–206.
- El-Amier YA, Abdulkader OM. Carried out an ecological insight on vegetation and species diversity in the northern sector of Eastern Desert, Egypt. West African J. of App. Eco. 2015;23(1):75-95.
- Abd El-Ghani MM, Salama FM, Salem B, El-Hadidy A, Abdel-Aleem M. Biogeographical relations of a hyperarid desert flora in eastern Egypt. African Journal of Ecology. 2014;52(2):173–191.
- 20. Abu Al-Izz MS. Landforms of Egypt. American University of Cairo Press. Dar Al-Maaref, Cairo.(book); 1971.
- UNESCO. Map of the world distribution of arid regions. MAB Technical Notes. 7 University Press, Liverpool; 1977.
- Shukla RS, Chandel PS. Plant ecology and soil science. Chand S, Company LTD. Ram Nagar, New Delhi, India; 1989.
- 23. Canfield R. Application of the line interception method in sampling range vegetation. J. Forestry. 1941;39:288–394.
- 24. Raunkiaer C. The life forms of plants and statistical plant geography. Translated by Carter Fausboll and Tansley, Oxford Univ. Press, London; 1934.
- Boulos L. (1999, 2001 & 2005) Flora of Egypt. Al Hadara Publishing, Cairo, Egypt. 1(4).
- 26. Piper CS. Soil and plant analysis. Intersience Publishers, Inc. New York; 1947.
- 27. Jackson ML. Soil chemical analysis. International Institute for Tropical Agriculture (IITA). Manual Series No.1, 1962;70.
- Pierce WC, Haenisch EL, Sawyer DT. Quantitative analysis. Wiley Toppen, Tokyo; 1958.
- 29. Allen SE, Grimshaw HM, Parkinson JA, Quarmby C, Roberts JD. Chemical analysis of ecological materials. Blackwell Scientific Publications. Osney, Oxford, London; 1974.
- Mckell CM, Goodin JK. A brief over –view of the saline lands of the United States. Research and development seminar on

forage and fuel production from salt affected wasteland. Western Australia, Dept. Agric; 1984.

- Hill MO, Bunce RG, Shaw MW. Indicator species analysis, a divisive polthetic method of classification and its application to a survey of native pinewoods in Scotland. J. Ecol. 1975;63:597–613.
- ter Braak CJ. The analysis of vegetation– environment relationship by canonical correspondence analysis. Vegetatio. 1987; 69:69-77.
- 33. Harper J. Population biology of plants. Academic Press; 1977.
- Grime JP. Competition and the struggle for existence. Population dynamics. 20th Symposium of the British Ecological Society. Blackwell Scientific Publication, London; 1979.
- 35. Sans FX, Masalles RM. Phenological patterns in an arable land weed community related to disturbance. Weed Res. 1995; 35:321-332.
- Galal TM, Fawzy M. Sand dune vegetation in the coast of Nile Delta, Egypt. Global J. of Environ. and Res. 2007;1(2):74-85.
- Quézel P. Analysis of the flora of Mediterranean and Saharan Africa. Annals of the Missouri Botanical Garden. 1978; 479-534.
- Abd El-Ghani MM, Soliman A, Hamdy R, Bennoba E. Weed flora in the reclaimed lands along the northern sector of the Nile Valley in Egypt. Turkish J. of Bot. 2013;37(3):464-488.
- El-Amier YA, El-Halawany EF, Haroun SA, Mohamud SG. Vegetation analysis and soil characteristics on two species of genus *Achillea* growing in Egyptian Desert. Open Journal of Ecology. 2015a;5:420-433.
- 40. Heneidy SZ, Bidak LM. Multipurpose plant species in Bisha, Asir region, south western Saudi Arabia. J. King Saud Univ. 2001;13:11–26.
- Danin A. Plants of desert dunes. In: Cloudsley-Thompson JL (ed.), Adaptation of organisms to the Desert. Springer Verlag, Heidelberg; 1996.
- Zohary M. Geobotanical Foundations of the Middle East, Vol. 1–2, Gustav Fischer Verlag, Stuttgart, Germany; 1973.
- Salama FM, Abd El-Ghani MM, Gadallah MAA, El-Naggar SM, Amro A. Variations in vegetation structure, species dominance and plant communities in south of the Eastern Desert-Egypt. Notulae Scientia Biologicae. 2014b;6(1):41–58.

El-Amier et al.; JAERI, 6(4): 1-17, 2016; Article no.JAERI.22640

- El-Amier YA, Haroun SA, El-Shehaby OA, Abdulkader OM. Studied the floristic features of northern sector of the Eastern Desert. J. of Environ. Sci, Mansoura Univ. 2015b;44(4):387-401.
- 45. Abd El-Ghani MM. Phenology of ten common plant species in western Saudi Arabia. J Aird Environ. 1997;35:673-683.
- Deweeb MR. Ecology and economic potentialities of some species of genus *Plantago* in Egypt. M.Sc., Fac. Sci, Mansoura Univ., Egypt; 2015.
- 47. Khorshied RM. Comparative ecological study on *Rumex dentatus* and *Rumex pictus* in Nile Delta, Egypt. M.Sc. Thesis, Fac. Sci, Mansoura Univ., Egypt; 2015.
- Ramez B. Ecological study and economic potentialities of some species of genus *Launaea* in Egypt. M.Sc. Thesis, Fac. Sci, Mansoura Univ., Egypt; 2015.
- 49. Shaltout KH, Hassan LM, Farahat EA. Vegetation-environment relationships in south Nile Delta. Taeckholmia. 2005a;25: 15-46.

© 2016 El-Amier et al.; This is an Open Access article distributed under the terms of the Creative Commons Attribution License (http://creativecommons.org/licenses/by/4.0), which permits unrestricted use, distribution, and reproduction in any medium, provided the original work is properly cited.

Peer-review history: The peer review history for this paper can be accessed here: http://sciencedomain.org/review-history/13335